# **RTÉ Mobile** June 2014 Review

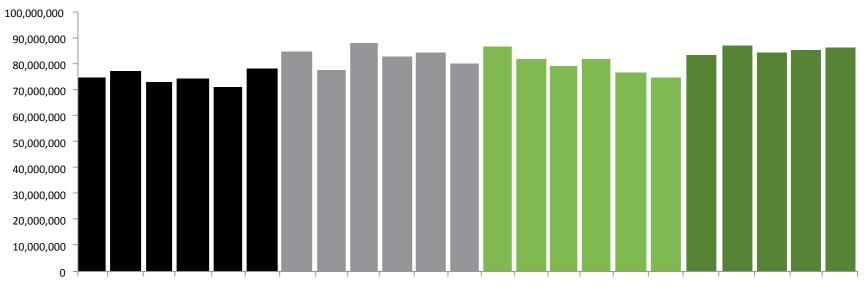
## **RT**Ê Mobile





#### **Monthly Page Impressions – All Mobile Services**

Page Impressions



Feb-11 Apr-11 Jun-11 Aug-11 Oct-11 Dec-11 Feb-12 Apr-12 Jun-12 Aug-12 Oct-12 Dec-12 Feb-13 Apr-13 Jun-13 Aug-13 Oct-13 Dec-13 Feb-14 Mar-14 Apr-14 Jun-14 Jun-14



• There were 83 million page impressions delivered through RTÉ's Mobile services in June

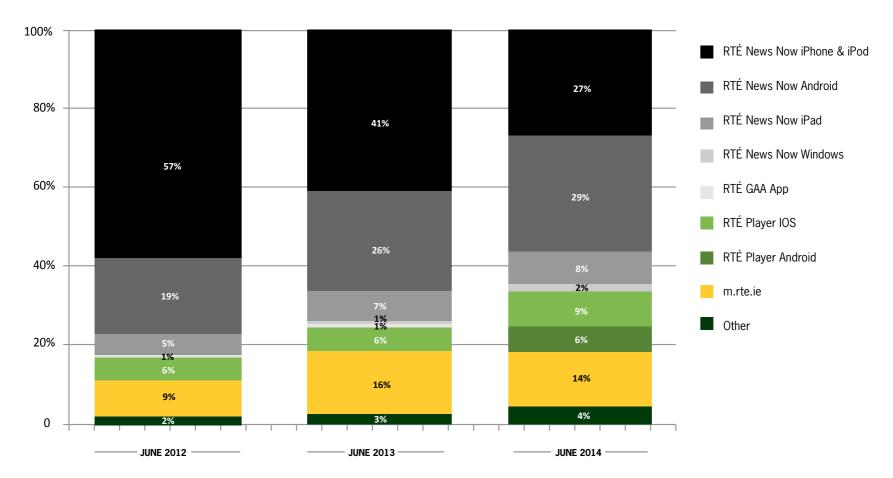
Source: Urchin Analytics; comScore Dax; Google Analytics





٠

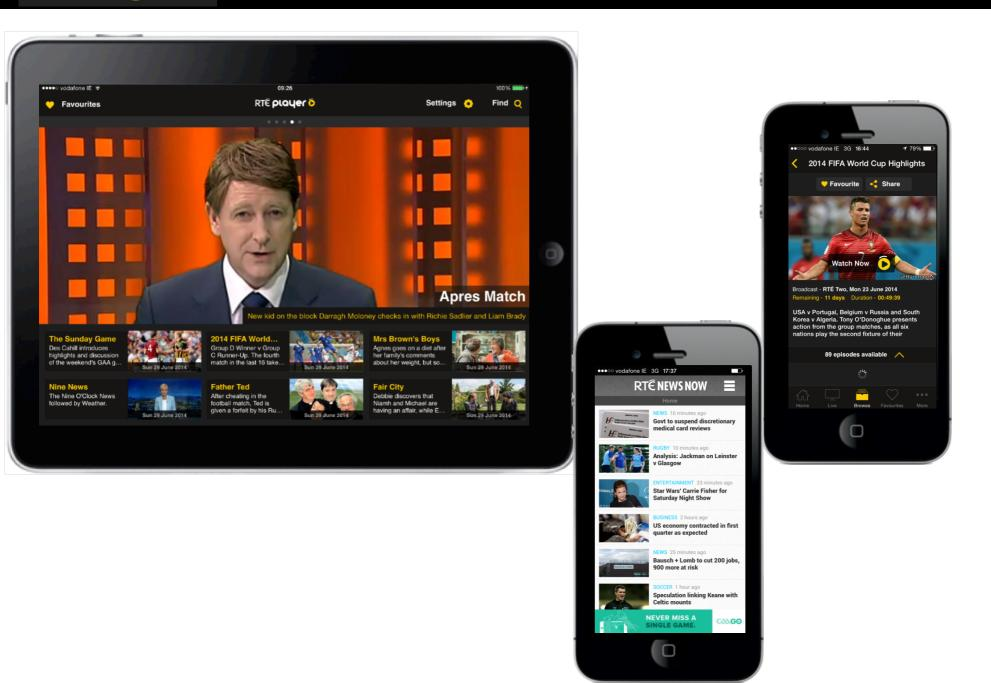
### **RTÉ Mobile Page Impressions by Service & Platform**



Share of Mobile Services Page Impressions

The RTÉ Player App has grown to 15% of RTÉ App traffic





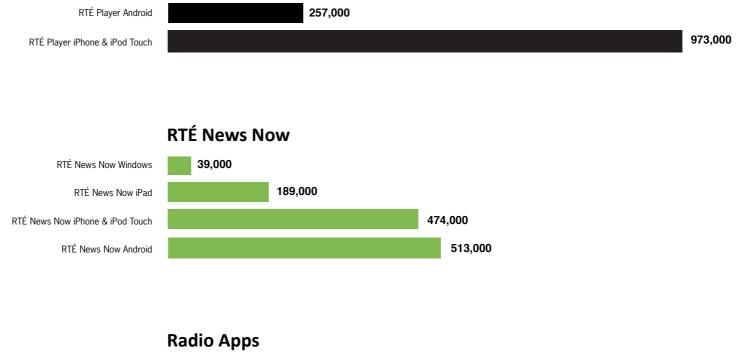


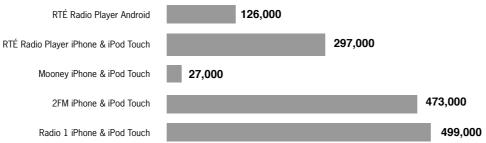
#### App Downloads at end of June





#### **RTÉ Player**



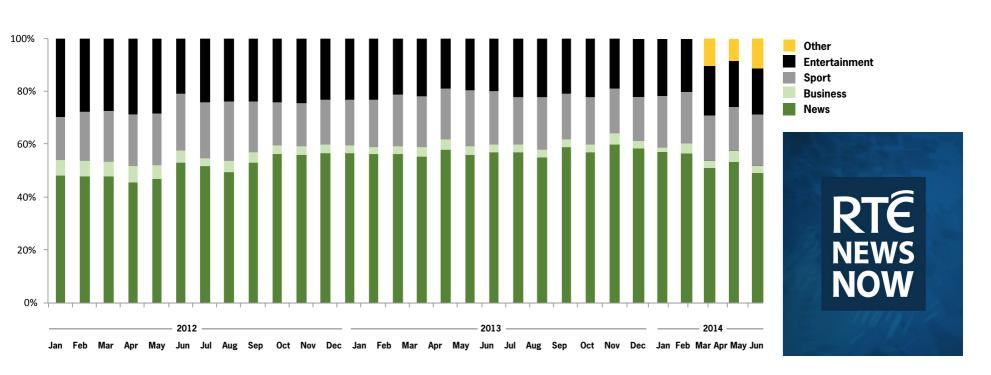


Source: Apple & Android; Please note that the above refers to downloads of the app and not current users



## RTÉ Mobile

#### **RTÉ News Now Page Impression Analysis**

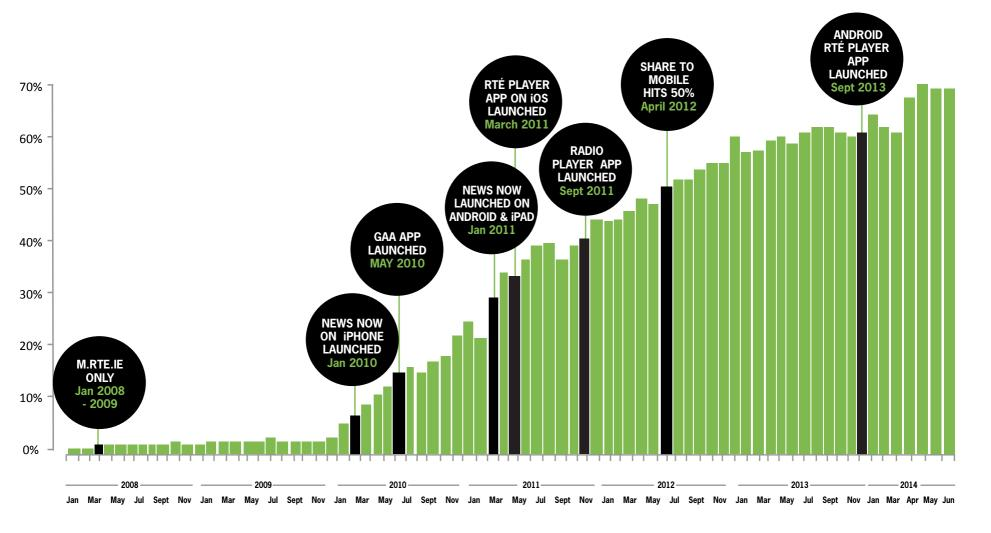


• News remains the most popular content category on the RTÉ News Now App

Source: Urchin Analytics; comScore DAx



### Share of Total RTÉ Page Impressions from Mobile Services



Mobile services accounted for 69% of traffic in June

### **TO ADVERTISE CONTACT:**

Kay Moylan Tel: 01 208 2563 Mob: 087 617 2642 Email: <u>kay.moylan@rte.ie</u>

Treasa Maguire Tel: 01 208 3984 Mob: 086 383 0606 Email: <u>treasa.maguire@rte.ie</u>

Take a tour to find out more: <u>www.rte.ie/yournewsnow</u>

For more information visit: www.rte.ie/digitalsales

